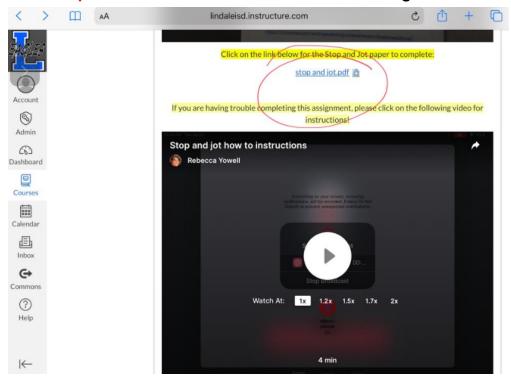
## How to Write on a PDF & Submit it in the

## Safari Browser on the iPad




(lindaleisd.instructure.com in Safari App)

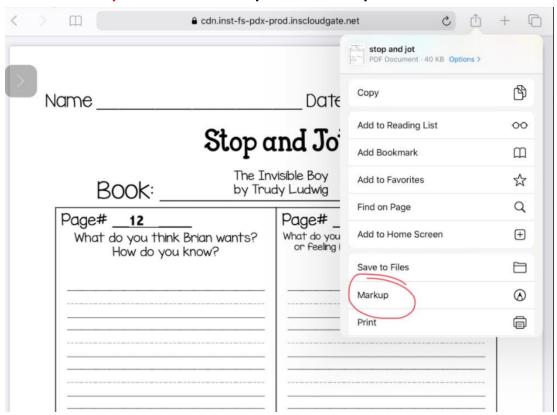
**Step 1**: Click on the link to the PDF of the assignment.



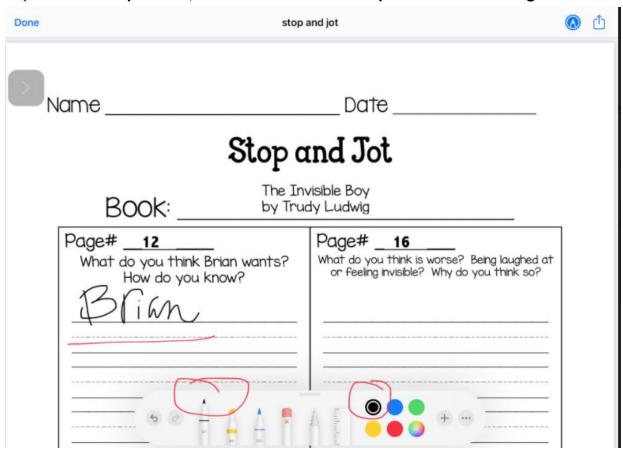
**Step 2**: Click on the Share To/Open With button (box with an arrow).



Step 3: Choose Markup from the drop-down menu.



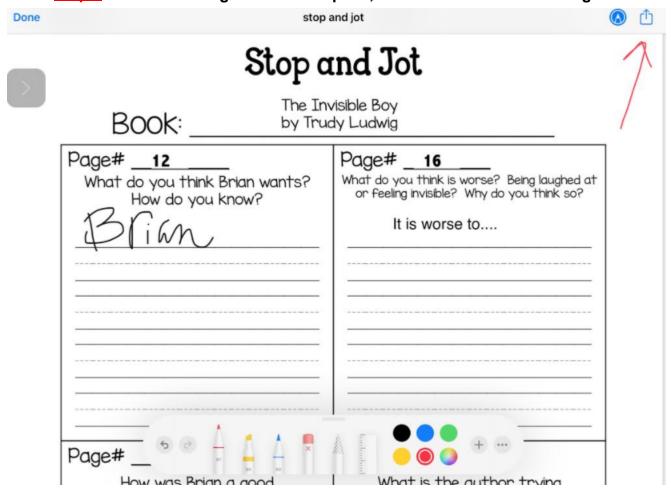
Step 4: Click the pen tool, choose the color of the pen and start writing on the PDF.



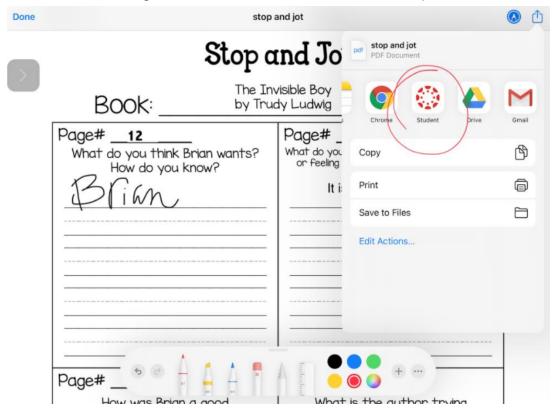
Step 5: If the student needs to type, instead of write, click the plus sign and choose Text.

Done	sto	p and jot	<b>(A)</b>
Name	Stop	Date and Jot	
Book	The I	nvisible Boy udy Ludwig	
Page#12 What do you how a first the second secon	u think Brian wants? do you know?	Page#16  What do you think is worse? Being laughed at or feeling invisible? Why do you think so?  Trext  Signature  Magnifier	
Done	stop	o and jot	) <u>(</u>
1 of 1 BOO	. The Ir	and Jot nvisible Boy udy Ludwig	
Page#1 What do yo		Page#16 What do you think is worse? Being laughed at or feeling invisible? Why do you think so?  It is worse to	

Step 6: When the assignment is complete, click the Share To button again.



Step 7: Click the Canvas Student button. If the Canvas Student button is not there, keep scrolling to the right, click More and choose it from the options.



**Step 8**: Click Submit to turn in the assignment.

